



BWM826 Series

Digital Dual Axis Inclinometer

Technical Manual









Introduction

BWM826 is a cost-effective dual-axis inclinometer developed and produced by Bewis Sensing, which adopts MEMS technology and digital output. The measuring range is ±30°, the highest accuracy is 0.005°, and the working temperature is -40°C-+85°C. The product uses a high-precision MEMS accelerometer and a high-resolution differential digital-to-analog converter, with built-in automatic compensation and filtering algorithms, which largely eliminates errors caused by environmental changes. Convert the change of the static gravity field into the change of the inclination angle, and directly output the horizontal inclination value through the digital method. This product has high long-term stability, low temperature drift, simple use, and strong ability to resist external interference. It is a recommended choice for measurement industries such as surveying and mapping, industrial automation, etc.

Main Feature

• Dual axis inclination measurement

Resolution: 0.001°

Power supply: 9-36V

• Dimension: L90*W40.5*H26 (mm)

• Highest accuracy: 0.005°

• Range: ±30°

• Output: RS485/TTL optional

IP67 Protection level

Application

Dangerous building monitoring

Bridge monitoring

Satellite antenna positioning

Laser level

Slope monitoring

• High-speed rail foundation monitoring

Piling monitoring

Ancient building protection monitoring

Product Feature



Electric index

Parameter	Condition	Minimum	Typical	Maximum
Power voltage (V)		9	12	36
Working current(mA)	No load	20	30	40
Operating Temperature (°C)		-40	25	85
Storage Temperature (°C)		-55	25	100



Performance index

Measurement Range (°)	Condition		±30
Measurement axis			X-Y
Accuracy (°)	Room temperature		0.005 (Within±5°)
Resolution (°)	Completely still		0.001
Zero bias (°/°C)	-40~85°C		±0.001
Start-up time			< 3s
Output frequency (Hz)	5-100Hz adjustable		Up to 100
Mean time between failures MTBF	≥90000 h		
Electromagnetic compatibility	According to GBT17626		
Insulation resistance	≥100 MΩ		
Impact resistance	2000g, 0.5ms, 3 times/axis		

Resolution: The smallest change value of the measured value that the sensor can detect and distinguish within the measurement range.

Accuracy: The root mean square error of the actual angle and the sensor measuring angle for multiple (≥16 times) measurements.

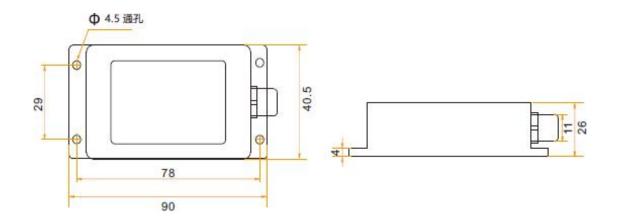
Mechanical Index

Connector	Metal Joint (Cable 1.5m)
Protection level	IP67
Shell material	Magnesium aluminum alloy anodizing
Installation	Four M4 screws



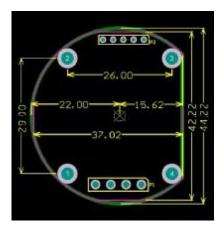
Package product size

Product size: L90*W40.5*H26 (mm)



Bare board product size

The front device is 3.85mm, the back is 2.5mm, and the board thickness is 2.0mm





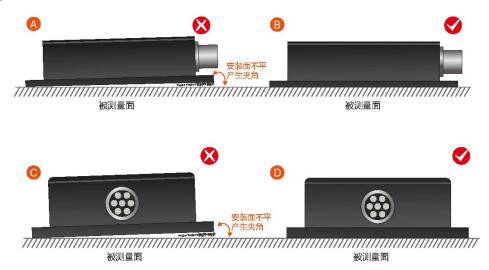
BWM826

Digital Dual Axis Inclinometer

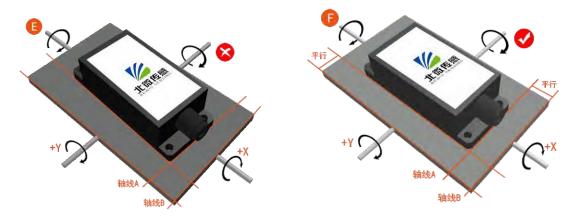
Installation

The correct installation method can avoid measurement errors. When installing the sensor, please do the following:

First of all, make sure that the sensor mounting surface is completely close to the measured surface, and the measured surface should be as level as possible, and there should be no included angles as shown in Figure A and Figure C. The correct installation method is shown in Figure B and Figure D.



Secondly, the bottom line of the sensor and the axis of the measured object cannot have an angle as shown in Figure E, and the bottom line of the sensor should be kept parallel or orthogonal to the axis of rotation of the measured object during installation. This product can be installed horizontally or vertically (vertical installation needs to be customized), and the correct installation method is shown in Figure F.



Finally, the mounting surface of the sensor and the surface to be measured must be tightly fixed, smooth in contact, and stable in rotation, and measurement errors due to acceleration and vibration must be avoided.

Electrical Interface

Wiring definition	on				
	RED	BLUE	BLACK	GREEN	YELLOW
Wire color	1	2	3	4	5
function	VCC	NC	CND ground	В	Α
	DC 9-36V	GND ground	485-	485+	



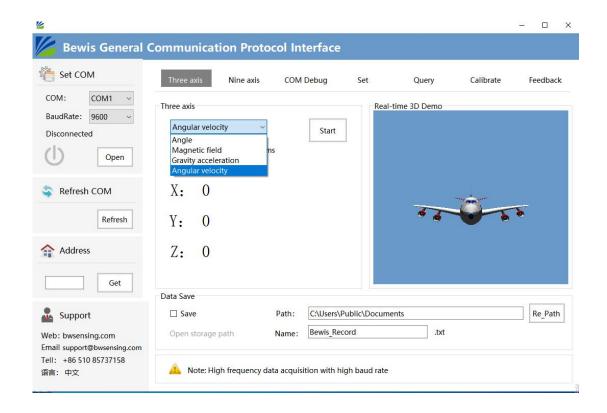
Debugging software

You can download the serial debugging assistant directly on the official website (technical service -> download area), or you can use the more convenient and intuitive host computer software.

BWM826 supporting serial port debugging software can connect the inclination sensor on the computer to display the angle. The software debugging interface is shown in the figure below. Using the tilt angle to debug the host computer, you can conveniently display the current X direction and Y direction tilt angle, and you can also modify and set other parameters.

Step:

- Connect the serial port hardware of the inclinometer correctly, and connect the power supply.
- Select computer serial port and baud rate and click connect serial port.
- 3 Click start button and the current inclination Angle of the incliner in X and Y directions will be displayed on the screen.



Order information

Model	Communication mode	Package situation
BWM826-30-485	RS485	IP67 Package/Metal joint
BWM826-30-TTL	TTL	IP67 Package/Metal joint
BWM826-30-232	RS232	IP67 Package/Metal joint

Executive standard

- Enterprise Quality System Standard: ISO9001:2015 Standard (Certificate No.064-21-Q-3290-RO-S)
- CE certification (certificate number: M.2019.103. U Y1151)
- ROHS (certificate Number: G 190930099)
- GB/T 191 SJ 20873-2003 General specification for inclinometer and level
- GBT 18459-2001 The calculation method of the main static performance index of the sensor
- JJF 1059.1-2012 Evaluation and expression of measurement uncertainty
- GBT 14412-2005 Mechanical vibration and shock Mechanical installation of accelerometer
- GJB 450A-2004 General requirements for equipment reliability
- GJB 909A Quality control of key parts and important parts
- GJB899 Reliability appraisal and acceptance test
- GJB150-3A High temperature test
- GJB150-4A Low temperature test
- GJB150-8A Rain test
- GJB150-12A Sand and dust experiment
- GJB150-16A Vibration test
- GJB150-18A Impact test
- GJB150-23A Tilt and rock test
- GB/T 17626-3A Radio frequency electromagnetic field radiation immunity test
- GB/T 17626-5A Surge (impact) immunity test
- GB/T 17626-8A Power frequency magnetic field immunity test
- GB/T 17626-11A Immunity to voltage dips, short-term interruptions and voltage changes

BWW826 Series Digital Dual Axis Inclinometer

Wuxi Bewis Sensing Technology LLC

Add: Building 30, NO. 58, Xiuxi Road, Binhu District,

Wuxi City, Jiangsu Province, China

Tel: +86 18921292620

Mail: sales@bwsensing.com

Web: www.bwsensing.com