











AgileLight-810A Serials

Digital Closed Loop Single Axis Fibre Optic Gyroscope

Technical Manual



AgileLight-810A Digital Closed Loop Single Axis Fibre Optic



Introduction

As an interference type digital closed-loop single-axis fiber optic gyroscope, AgileLight-810A has the advantages of low cost, large working bandwidth, high resolution, small zero drift, high linearity, short starting time, impact resistance and vibration resistance, it is an alternative to traditional mechanical gyros.

AgileLight-810A fiber optic gyroscope adopts IntelliProcess technology, which not only greatly eliminates the influence of temperature change on gyroscope performance, but also improves the key indicators of fiber optic gyroscope such as zero bias stability, angular random walk, scale factor linearity and stability. With low bias stability and angular random walk and strong vibration resistance, it is suitable for a variety of industrial applications. The high performance, rugged adaptability, compact construction and competitive price of the AgileLight-810A make it the recommended choice for motion sensing, platform stabilization, navigation and precision targeting.

Features

- All fiber optic technology: Long life, small size, high stability, anti-interference angle sensor
- IntelliProcess Technology: Built-in high-performance digital signal processing chip for full digital operation and adaptive filtering technology makes the gyro's zero drift and angular velocityrandom walk 50%-75% lower than similar products
- Integrated fiber polarization technology: reduces insertion loss, increases extinction ratio, and provides better resistance to temperature, mechanical shock and vibration for optical paths
- Compact and highly stable package: adapt to a variety of harsh environments. Widely applicable toall kinds of civil and military occasions
- QuickLaunch technology: Realize instant start-up ,No external calibration required
- Optimal operating wavelength: sensitivity is increased by nearly 50% with the same structure, size and cost
- Noise isolation and compression techniques: significantly reduce the angular velocity random walk
- SelfTrack technology: increase the dynamic range of the gyroscope



Applications

- Motion attitude control
- Damping of high speed train swing
- Monitoring structural deformation
- Automatic goods trolley
- Guidance and navigation
- Oil drilling

- Servo tracking
- Antenna/Radar/optical platform stabilization
- Inertial north seeking
- Robot balance
- Locking of the aiming system
- Miniature IMU, INS

Specifications



Performance Specifications

	Axis	single axis			
Technical Parameter	Measuring range (°/s)	-500~+500			
	Bias stability ($^{\circ}/h$) , 1σ	≤0.003			
	Bias repeatability ($^{\circ}$ /h) , 1σ	≤0.002			
	Random walk coefficient (°/√hr)	≤0.0005			
	Scale factor nonlinearity (ppm)	≤5			
	Scale factor asymmetry (ppm)	≤5			
	Scale factor repeatability (ppm) ,1σ	≤5			
	Data refresh rate (Hz)	200~500			
	Baud rate (bps)	115200~921600			
	Frequency bandwidth (Hz)	> 100			
	Start-up time (s)	≤1			
	Power Supply (V)	-5~+5			
	Power consumption (W)	≤6			
Physical	Size (mm)	Ф120×H39.5			
	Weight (g)	≤800			
	Output method	broadcast(default)/triggered(custom			
	Output mode	RS 422			
	Vibration (Hz, g2/Hz)	20 ~ 2000,0.06			
	Shock (g, ms)	30,11			
	Working temperature (°C)	-40~+65			
	Storage temperature (°C)	-45~+85			







Mechanical Characteristic

• Gyroscope polar:

The polarity of X, Y, and Z gyros is defined by the right-hand helix rule, and the three axes are orthogonal. The thumb represents the direction of the sensitive axis, and the other fingers represent the direction of the angular velocity.





Definition of output interfaces:

The definitions of the nodes are seen in Table 1.

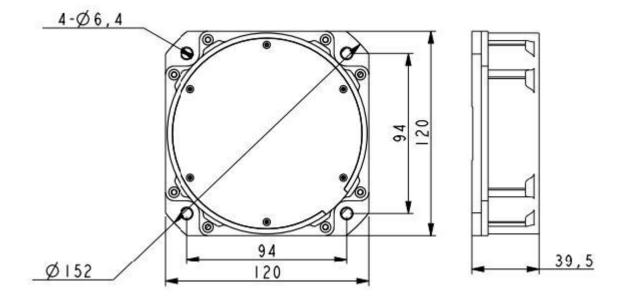
Node number	Definition	Remark		
1	+5V	red line		
2	-5V	yellow line		
3	±5VGND	black line		
4	T1+	Green line		
5	T1-	blue line		

Table 1 Output node definition



Package size

Product Size: Φ120×H39.5 (mm)



Note: Unfilled dimensional tolerances are performed in accordance with GB/T1804-2000 Class C.

Protocol

RS-422 digital serial port, use electrical interface standard of asynchronous serial standard duplex RS-422.

- Baud rate: 115.200kbps;
- •Communication frame format, each frame contains 11 bits, the order is:
- 1 bit for stat bit
- 8 bits for data bit(send low bit first before the high bit)
- 1 bit for parity check
- 1 bit for stop bit
- Communication rule

The gyroscope uses broadcast communication, the data update for 2ms, the data frame formats are shown in Table 2.

Bits	Definition	Bit 7	6	5	4	3	2	1	Bit 0		
1	Header	1	0	0	0	0	0	0	0		
2	High 8 bits	0	D27	D26	D25	D24	D23	D22	D21		
3	Middle 8 bits	0	D20	D19	D18	D17	D16	D15	D14		
4	Middle 8 bits	0	D13	D12	D11	D10	D9	D8	D7		
5	Low 8 bits	0	D6	D5	D4	D3	D2	D1	D0		
6	Frame check	2 to 5 bytes bit by bit XOR									
7	Temp	0	T13	T12	T11	T10	Т9	Т8	Т7		
8	Temp	0	Т6	T5	T4	Т3	T2	T1	T0		

Table 2: Frame format of output data

Circumstance

Circumstance

Working temperature: -40°C ~ +60°C;

• Random vibration:

20 ~ 80Hz: 3dB/oct; $80 \sim 350$ Hz: 0.04g²/Hz; 350 ~ 2000Hz: -3dB/oct; Vibration time: 3min;

Vibration direction: two directions of the three orthogonal axises.

Impact

Impact waveform: half-sin wave;

Peak acceleration: 30g; Pulse duration: 6—8ms;

Impact diretion: two directions of the three orthogonal axises;

Impact times: two times in each direction.

Executive standard

- Enterprise Quality System Standard: ISO9001:2008 Standard(Certificate No.:10114Q16846ROS)
- CE certification (certificate number: 3854210814)
- ROHS (certificate number: SO81426003)
- GJB 2426A-2004 Fiber Optic Gyro Test Method
- GBT 18459-2001 sensor main static performance index calculation method
- JF 1059-1999 Evaluation and Expression of Measurement Uncertainty
- GBT 14412-2005 mechanical vibration and shock mechanical installation of accelerometer
- General requirements for GJB 450A-2004 equipment reliability
- Quality control of key parts and important parts of GJB 909A
- GJB 899 Reliability Qualification and Acceptance Test
- GJB 150-3A high temperature test
- GJB 150-4A low temperature test
- GJB 150-8A rain test
- GJB 150-12A dust test
- GJB 150-16A vibration test
- GJB 150-18A impact test
- GJB 150-23A Tilt and Swing Test
- GB/T 17626-3A RF electromagnetic radiation immunity test
- GB/T 17626-5A surge (hit) impulse immunity test
- GB/T 17626-8A power frequency magnetic field immunity test
- GB/T 17626-11A voltage dips, short interruptions and voltage changes immunity
- GB/T 2423.22-2012 Environmental testing Part 2:test method Test N:temperature change (IEC 60068-2-14:2009,IDT)
- GB/T 10125-2012Artificial atmosphere corrosion test Salt spray test (ISO 9227:2006,IDT)

AgileLight-810A

Digital Closed Loop Single Axis Fibre Optic Gyroscope

Wuxi Bewis Sensing Technology LLC

Address: Building 30, No. 58 Xiuxi Road, Binhu District, Wuxi City

Hotline: 400-618-0510
Tel: +86 510 85737178-801
Email: sales@bwsensing.com
Website: www.bwsensing.com